## MODEL

Custom Touch

REF. NO.

CT140904-28

## DESCRIPTION

Rectangular shower tray with natural stone texture effect giving an anti-slip surface with integrated linear floor drain Depth: 3.5 cm


Installation: 3.5 cm above the floor or flush floor mounting

## SIZE

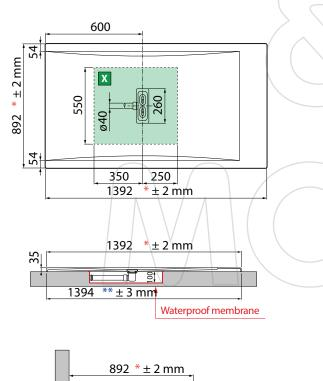
1400 x 900 mm

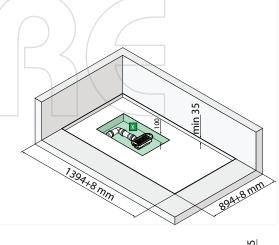
## FINISH

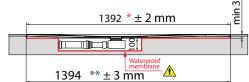
Matt Black Acrylic














40

894 \*\* ± 3 mm

\*\* Measurements of the tray by floor